

Adult and Pediatric Biomedical Research



**2020 ANNUAL REPORT** 

New discoveries, technologies and approaches have revolutionized personalized medicine.

# **Our scientists**

are at the vanguard of this revolution.

Research Institute
of the McGill University Health Centre
(RI-MUHC)





# **Contents**

- 2 About This Report
- 4 Messages from Bruce Mazer and Indra Gupta
- 5 Message from Peter Kruyt and Pierre Gfeller
- 5 Message from David Eidelman and Martha Crago

6
Drivers of
Personalized
Medicine

# 10

COVID-19: Our Researchers Answer the Call

- **14** Year in Review: Programs and Publications
- **22** Focus on Our Research Trainees
- **23** Business Development Activities

- 24 Salary Awards
- 25 Awards and Recognition
- **26** Leading-edge Research Resources
- 27 Oversight
- **28** Funding Summary
- **30** Your Support

Statistics	Represent fiscal year 2020 (April 1, 2019 to March 31, 2020), unless indicated otherwise	
Research funds	Grants, contracts (including indirect costs), studentships, salary awards from peer-reviewed agencies, and funding from university and hospital foundations  Administered at either the RI-MUHC or McGill University, for RI-MUHC researchers	
Researchers	Individuals conducting active and independent research, who have received at least \$5,000 in research funding during the fiscal year	
Staff	Administrative and research staff based at MUHC locations	
Publications	Selected from July 2019 to June 2020	
Counts	Active researchers are counted as of May 2020 Research trainees are counted as of July 2019 Staff are counted as of April 2020. Excludes researchers and trainees as well as staff located at the Montreal Neurological Institute and McGill Campus.	
Images	The RI-MUHC respects public health guidelines to reduce transmission of COVID-19. Some images in this report were taken prior to the pandemic.	







# **Editor-in-chief**

Alison Burch Marketing and Communications, RI-MUHC

# **Graphic Designer**

Ildiko A. Horvath Medical Multimedia Services, MUHC

# Contributors

Patrick McDonough André Simard and Jingjun (Julia) Yu Data Management Office, RI-MUHC

# **Translator**

Catherine Jalbert

# **Photographers**

Medical Multimedia Services, MUHC

**MUHC** Foundation

Owen Egan and Joni Dufour



458

active members, including fundamental, clinical and evaluative researchers



1,195

research trainees, including **378** M.Sc. and **453** PhD candidates, **214** postdocs and **150** clinical research fellows



1,209

staff in research and administration



Over **1,900**peer-reviewed scientific publications



Over **2,000** scientific talks given by our researchers worldwide



**32,563** square metres

of research space



408
research contracts and
725 agreements
signed



28 invention disclosures



Ongoing research collaborations with

**61** countries

# **Message from**

# **Bruce Mazer**

There is no doubt that 2019-2020 was a year filled with challenges and achievements. Our research community is unique: dedicated, creative, forward-thinking and innovative. Child or adult, every patient who inspires our work at the Research Institute of the McGill University Health Centre (RI-MUHC) is unique, too, and deserves to benefit from exciting new targeted therapies.

Whether it is for landmark public health studies, understanding the implications of a new disease-causing gene in a single patient or family, planning for a bold new Clinical Innovation Platform, or our robust response to the COVID-19 pandemic, we may take tremendous pride in the successes of the past year. In our community of RI-MUHC researchers, trainees and staff, MUHC clinicians and patients, and committed funding partners, we are all drivers of personalized medicine.



**Bruce Mazer, MD**Executive Director and Chief Scientific Officer (Interim), RI-MUHC, October 2016—June 2020

# Message from Indra Gupta

As we adapt to the challenging constraints of the pandemic, science has prevailed at the speed of light with landmark pediatric studies in COVID-19 research and innovative therapies in mental health for our most vulnerable and youngest patients. Our pediatric research community quickly demonstrated strength in these and other areas requiring multidisciplinary collaboration. This would not have been possible without the invaluable partnership of the Montreal Children's Hospital Foundation, whose support safeguards the continuity of our research advancement and shaping of future scientists in child health research.

My sincerest gratitude to **Dr. Bruce Mazer,** whose leadership over
the last four years has established
the RI-MUHC on the global centre



Indra Gupta, MD
Deputy Executive Director and Deputy Chief
Scientific Officer (Interim), RI-MUHC, and
Head of Child Health Research (Interim),
MUHC

stage, and whose extraordinary steering efforts have sustained the acceleration of pivotal research during these precarious times.



# Message from the McGill University Health Centre (MUHC)

We are pleased to recognize the accomplishments of the Research Institute of the McGill University Health Centre (RI-MUHC) in the context of this annual report, and to thank researchers, trainees, management and support staff alike for their curiosity, fervour and focus.

As a subsidiary of the MUHC, the success of the RI-MUHC is intertwined with that of the MUHC. Together, we eye the future to change the present. We pivot to adapt to new realities and anticipate other needs. This is why leadership and sustained support are critical. In that regard, we would like to express particular gratitude to **Dr. Bruce Mazer** as

outgoing Interim Executive Director and Chief Scientific Officer, His enthusiastic and extended service has helped the RI-MUHC address opportunities and challenges over the last four years, including those related to personalized medicine and the COVID-19 pandemic. We would also like to express gratitude to the RI-MUHC's teams, partners, funders, and supporters for acting collaboratively with pur-



Peter Kruyt, Chairman, and Pierre Gfeller, MD CM MBA, Board member and MUHC President and Executive Director

pose to achieve common goals. We look forward to many more impressive achievements in the year ahead.

# Message from McGill University

COVID-19 has taught us that in the face of a global health crisis, collaboration is paramount. At the outset of the pandemic, many McGill and RI-MUHC scientists whose research was abruptly interrupted turned on a dime to collectively fight the novel virus.

Of course, collaboration between our institutions is not new. The pioneering genetic research conducted in RI-MUHC and McGill labs offered the earliest glimpses of where we were heading: personalized medicine, which hailed the next frontier in medical research. Today, genetic testing leads to targeted cancer regimens, which improve outcomes

in ways the first oncologists could never have imagined. We now use personalized medicine to treat an increasingly broad array of cancers, as well as for cardiovascular disease, microbiome research

and more.

We offer our RI-MUHC colleagues a heartfelt thank-you for their leadership and contributions in fighting the pandemic. Congratulations on the advances





achieved this year, be they COVID-19-related or in any of the other areas in which you excel. ◀

# **Drivers of personalized medicine**

Physicians, over the course of medical history, have considered a range of individual factors in determining how to treat afflictions. But new discoveries, technologies and approaches have revolutionized personalized medicine, and scientists at the Research Institute of the McGill University Health Centre (RI-MUHC) are at the vanguard of this revolution. Their investigations are leading to greater understanding of our unique bodies, and how best to keep us healthy.

Through this small sampling of their work, discover why our researchers are committed to **driving personalized medicine.** 



# **Ensuring mobility: the "Hip-Mobile"**

**Hip fractures** in elderly patients result in a loss of mobility that diminishes their overall health and well-being.

Dr. Suzanne Morin, of the Metabolic Disorders and Complications Program, is committed to finding ways to ensure patients recover from their fractures and don't suffer a second one. She and her team have developed and are testing a new rehabilitation technology: the "Hip-Mobile," a "smart" insole that patients insert in their shoe. Patients agreeing to participate in an extended rehabilitation project are given initial training and then monitored over an eight-month period by the smart insole, which communicates with a tablet via Bluetooth. These results are linked to Dr. Morin's lab, allowing her to track the frequency and quality of the patient's rehabilitation and to adjust the program as necessary.

"This approach provides the patient with a personalized rehabilitation program remotely.



Dr. Suzanne Morin developed a personalized rehabilitation program

They benefit from staying in their own home and receiving simple coaching through the program on their tablet," says Dr. Morin. "There are inevitable challenges in using new technology with the very elderly, but people as old as 98 have successfully completed the program."

#### **SMALL DIFFERENCES CAN MAKE A BIG CHANGE**

Dr. Morin's extended study is providing additional insights. "As participants become more mobile, their perceptions of their health and their abilities change significantly. So, in addition to providing rehab, we are acquiring information about their general strength and mobility, and even their mood," she says. "We want this approach to translate into better clinical outcomes because as we age, even small differences can make a big change in our ability to do the things we enjoy."

# **Introducing your microbial self**



Irah King, PhD, studies how a treatment will interact with both the genetic and microbial self

Irah King's research addresses how the microbiome affects the immune system and how that may relate to such autoimmune diseases as psoriasis, inflammatory bowel disease, or even respiratory disease. "The gut holds the most microbial species and the most immune cells, creating an intimate relationship between the two. The microbiome may influence the immune system, which may then influence disease," he says. "We want to understand how a given treatment will interact with both your genetic and your 'microbial' self." ◀

Your microbiome, the accumulation of microbes living in and on the body, creates your unique "microbial self." The better you know this self, the better you can understand certain health issues.

"This microbiome can be beneficial or detrimental to human health, depending on its composition," says **Irah King (PhD)** of the Transitional Research in Respiratory Diseases Program. "It can predispose you to a condition that may be dictated by a genetic difference, or you


can have a genetic predisposition which might alter the microbiome and therefore lead to a different state of health."



## WHY A GNOTOBIOTIC RESEARCH PLATFORM?

Irah King is the director of the RI-MUHC's new **Gnotobiotic Research Platform**, a resource for the study of animal models, primarily mice, that have an identical genetic make-up and are either microbe-free or have a known, controlled microbial composition. The facility, to be opened in the coming year, will enable researchers to control and assess the relationship between genetics and microbiomes. "We will be able to manipulate the microbiota while everything else remains the same," says King. "Then we can focus on causation rather than simply on identifying correlation."

# **Tapping the inexhaustible capacity of liquid biopsies**




Dr. Peter Metrakos

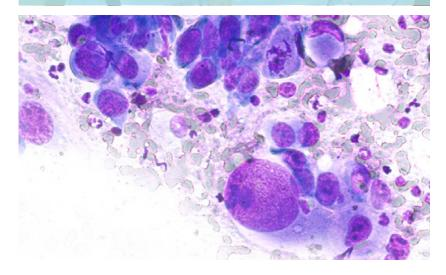
Tumour biopsies for diagnosing cancer and monitoring treatment usually involve removing a tissue sample, but that process collects material from a small portion of the tumour with no guarantee that it bears the most important information. Conversely, liquid biopsies through blood tests allow the physician to collect material from the entire tumour in a timely and considerably less intrusive manner than in traditional biopsy.

Cells release extracellular vesicles into the blood at a regular rate. These vesicles—in particular, exosomes—mediate intercellular communication and carry cargo such as proteins or nucleic acids. Cancer cells also release unique exosomes, each one being representative of the cell from which it came.

"Exosomes enter into the blood from every cell in the tumour, so with sufficiently sensitive detection methods, we can track mutations within the cancer, giving these exosomes diagnostic potential," says **Dr. Janusz Rak,** senior scientist in the Child Health and Human Development Program. "We're reaching the



Dr. Janusz Rak (right) and postdoctoral fellow Dongsic Choi, PhD, like Dr. Metrakos, aim to decipher information about cancer from the bloodstream



point in the molecular characterization of cancers where these features could be used for making clinical decisions."

Research is exploring how to understand the information deposited into the bloodstream by the cancer. "We're identifying 'signatures' in this genetic information so we can determine what a tumour is doing," says **Dr. Peter Metrakos,** leader of the Cancer Research Program. "If mutations go down, we would know our treatment is working." ◀

#### A VISION FOR APPLIED NANOMEDICINE

Drs. Rak and Metrakos are co-leads on a Canada Foundation for Innovation application to establish a **Centre for Applied Nanomedicine** at the RI-MUHC. "This facility would support our research into these vesicles in diagnostic and other contexts," says Dr. Rak. "Liquid biopsies have an inexhaustible capacity to reflect this everchanging malignant disease that affects people."

# Investigating genetic profiles for cancer patients

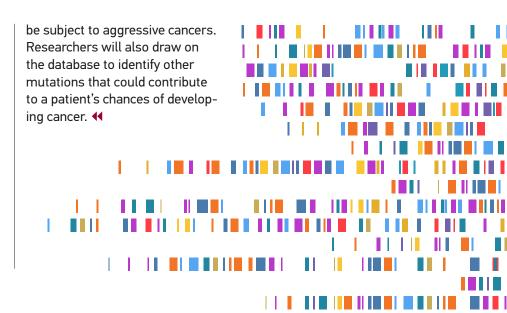
It has long been known that genetic make-up affects one's risk of cancer. For instance, while less than one percent of women will develop ovarian cancer, those carrying a particular mutation have a risk of forty to sixty percent. It is important for both the individual and physician to know each patient's genetic makeup and select the best therapy.

Enter **Oncodrive**, a project led by Patricia Tonin (PhD), associate leader of the Cancer Research Program, who has been involved in the discovery of several genetic mutations that predict the likelihood of developing the disease. "Oncodrive aims to improve the management of cancer patients by deriving the individual's entire genetic sequence," she explains. "Many genetic mutations measurably affect risk, and that information should be provided to people with those mutations and to their physicians. As well, certain genetic mutations can affect a patient's response to specific therapies, which then influences the choice of treatment."

Through Oncodrive databases, physicians will have access to the patient's genetic profile and be able to adapt treatment appropriately, applying more aggressive therapies for patients whose genes suggest they will



Patricia Tonin, PhD, developed Oncodrive to access a cancer patient's entire genetic profile



#### **STARTING WITH MUHC BREAST CANCER PATIENTS**

**Oncodrive** will initially focus on collecting genetic information from breast cancer patients at the MUHC. "Women with breast cancer tend to be aware of the role of genetic mutations and the uses of genetic testing, and are probably more ready to look at the rest of the genome to see what other factors could be contributing to their risk or affecting their treatment," says Patricia Tonin.

# COVID-19: Our researchers answer the call



Made-in-Canada COVID-19 test kits; see p. 12"

When the COVID-19 pandemic hit, much of the world locked down. But that has not kept scientists at the Research Institute of the McGill University Health Centre (RI-MUHC) from focusing their energies on a new imperative: resolving challenges raised by the pandemic.

Many staff, trainees and funding partners have also pivoted in their work to support this vital research. The McGill University Health Centre (MUHC) Foundation, for instance, quickly organized seed funding for dozens of projects, including several below, through the McGill Interdisciplinary Initiative in Infection and Immunity (MI4) Emergency COVID-19 Research Fund (ECRF). Here we consider only a few frontline projects launched at the RI-MUHC with the aim of locking down the coronavirus.

# **Blocking the virus**

The coronavirus binds to human cells using what is called a "spike" protein, which creates a means for the virus to enter human cells. Researchers around the world are working to develop a vaccine that will interfere with this spike protein, prohibiting the virus from binding.

Momar Ndao (DVM, PhD),
Martin Olivier (PhD) and
Michael Reed (PhD), colleagues
in the Infectious Diseases and
Immunity in Global Health
Program, are developing a novel
approach to obstruct this protein.
They lead an effort to explore the
use of both the current tuberculosis vaccine and an adenoviral
vaccine—already in clinical
trials for human use—that was
developed to combat Ebola, mal-







Momar Ndao, DVM, PhD, Martin Olivier, PhD, and Michael Reed, PhD

aria and the human immunodeficiency viruses. They are studying whether these vaccines, either alone or in combination, can be used to deliver the COVID-19 spike protein and generate a sustained immune response that effectively blocks the coronavirus from attaching to and entering

human cells, thereby preventing disease.

"With vaccines already approved for human use, we don't need to wait as long for regulatory approval," says Dr. Ndao. ◀

Funding: MUHC Foundation and partners (MI4 ECRF)

# **Testing hydroxychloroquine**

In March 2020 Drs. Todd C. Lee, Emily G. McDonald and Matthew P. Cheng, members of the Infectious Diseases and Immunity in Global Health Program, launched a clinical study coordinated with another in Minnesota, U.S., to explore the potential of hydroxychloroquine in different contexts. Their first trial focused on post-exposure prophylaxis—preventing infection if someone had been exposed—and their second on whether early community treatment improved disease outcome. These were the first randomized controlled trials for COVID-19 to recruit patients in Canada, and the first completed.

The post-exposure prophylaxis trial gained worldwide attention when published in the New **England Journal of Medicine** 







Worldwide attention for hydroxychloroquine trials: Drs. Emily G. McDonald, Matthew P. Cheng and Todd C. Lee (left to right)

in June. The second appeared in the Annals of Internal Medicine in July.

"Despite a lot of excitement and promise for the drug, we found that hydroxychloroguine does not seem to be effective as either post-exposure prophylaxis or to reduce symptoms in early disease," says Dr. McDonald.

Dr. Lee adds, "We're still pooling data with international trials to see if there were fewer hospitalizations for those who received early treatment, but it may be time to move on to evaluate other candidate drugs." ◀

Funding: MUHC Foundation (MI4 ECRF) and MUHC Clinical Practice Assessment Unit

# **Cardiac conditions and the coronavirus**

Dr. Abhinay Sharma of the Cardiovascular Health Across the Lifespan Program is concerned with management of cardiac conditions during the pandemic. "There is controversy around the use of commonly used blood pressure medications, specifically angiotensin converting enzyme (ACE) inhibitors and angiotensin receptor blockers (ARB)," he explains. "The COVID-19 virus needs the protein that these drugs bind to in order to enter the cells."

One hypothesis suggests that people on these medications could experience a more severe infection. Another proposes that these medications may be beneficial, reducing inflammation and fibrosis. Dr. Sharma is studying





Improving patient outcomes: Dr. Abhinav Sharma

the effect of withdrawing ACE inhibitors to learn how that impacts patients hospitalized with COVID-19. "Our study will determine if temporarily withholding these blood pressure

medications is safe and improves patient outcomes," he says. ◀

Funding: MUHC Foundation (MI4 ECRF) and MUHC Division of Cardiology

# **Tracking international approaches** to COVID-19



Harnessing public health informatics: Dr. David Buckeridge

# Dr. David Buckeridge,

a researcher in the Metabolic **Disorders and Complications** Program, is designing new methods of using artificial intelligence to survey online media. He aims to understand which countries are implementing which kind of control measures, when they're doing it, and how people and communities are reacting to it.

"We use online media to build portraits of how countries are controlling the pandemic around the world," says Dr. Buckeridge, "and then we try and tie in more traditional data around numbers

of cases and deaths to see to what extent those efforts are having an effect."

His study aims not only to identify clear differences and patterns regarding approaches used around the world, but also to track popular reactions to those approaches and issues at the forefront in the media.

Funding: The Canadian 2019 Novel COVID-19 Rapid Research **Funding Opportunity** 

# Made-in-Canada COVID-19 tests





Martin Schmeing, PhD (project lead, McGill University), and Don van Meyel, PhD: Delivery of the first 15,000 test kits for Optilab MUHC, Glen site

When COVID-19 hit Canada, most testing kits were made by multinational corporations without obligation to meet Canadian needs. Old hockey buddies Don van Meyel (PhD) of the Brain Repair and Integrative Neuroscience Program and Martin Schmeing (PhD), a biochemistry professor at

McGill University, led a team of talented McGill researchers to produce COVID-19 testing kits for which all essential test components were made in Canada.

A pilot project to deliver 15,000 tests to Optilab MUHC served as proof of concept, and collaboration with scientists at the

National Research Council is enabling scale-up to produce millions of tests.

"We want to be able to produce and distribute these tests nationwide when they are needed," says Don van Meyel, who directs the Centre for Translational Biology at the RI-MUHC. "Decisions about who and when to test in Canada should be driven by strong science and public health policy, not by limitations in the number of tests available."

Funding: MUHC Foundation (MI4 ECRF), McGill Faculty of Science, National Research Council of Canada, Innovation Science and Economic Development Canada

# Supporting healthcare workers

# **Healthcare professionals**

have found themselves under tremendous pressure during the COVID-19 pandemic. Jason Harley (PhD) of the Injury Repair Recovery Program and Tina Montreuil (PhD, PsyD) of the Child Health and Human Development Program have developed a survey of the support and coping strategies that healthcare professionals are using, in order to help inform hospital networks and promote practices that would best support these workers. "That means having a better understanding of the stressors and the psychological distress that healthcare professionals are experiencing," says Jason Harley.





Jason Harley, PhD, and Tina Montreuil, PhD, PsyD

The pair aims to shed light on issues of physical and emotional exhaustion and high absenteeism among healthcare workers. "The idea is to gain greater insight into what is really going on in the

system so thsat we're better able to support the hospitals and their workers," adds Tina Montreuil. 44

Funding: MUHC Foundation and partners (MI4 ECRF)

# First UV-disinfection robot tested in Canada

Like the researchers they support, many RI-MUHC administrative staff took initiative in the pandemic. Notably, our biomedical engineering and environmental health and safety teams worked with MUHC housekeeping and infection control on novel methods of disinfection.

When Rami Tohme, director of Infrastructure and Biomedical Engineering (RI-MUHC), came across a robot that disinfects using ultraviolet light at a medical show in Germany, he saw it as a technology that could help hospitals at home lower their infection rates. Dr. Bruce Mazer (Translational Research in Respiratory Diseases Program) agreed, and invited his team to help in the first evaluation of this robot inside a Canadian hospital.



Sterilizing a room is a labour-intensive process taking hours, but the UV-disinfection robot can do it in a fraction of the time, sparing cleaning staff the risk of infection

"Our job was not to highlight its capacity for disinfection, because that's already proven," says Rami Tohme. "We wanted to test its capability to disinfect without

human intervention." The evaluation teams delivered a thumbs-up for the acquisition of two robots at the RI-MUHC.

# **Brain Repair and Integrative Neuroscience Program** (BRaIN)

# rimuhc.ca/BRaIN

#### RESEARCH HIGHLIGHTS

# **Managing concussions** with just a few clicks

 With an industry partner, Elaine De Guise (PhD) developed a free mobile app to fill the information gap on mild traumatic brain injury for emergency care professionals



Elaine de Guise, PhD

• Topics range from diagnosis to resumption of daily activities

# **How epilepsy arises** in the healthy brain

- · A study in rodents used laser light to target populations of brain cells and investigate their contributions to seizures
- First author: Elvis Cela (PhD), then doctoral student; senior author: Per Jesper Sjöström (PhD), Scientific Reports



Elvis Cela, PhD

## SELECTED PUBLICATIONS

Blandine Ponroy Bally, W Todd Farmer, Emma V Jones, Selin Jessa, J Benjamin Kacerovsky, Alexandre Mayran, Huashan Peng, Julie L Lefebvre, Jacques Drouin, Arnold Hayer, Carl Ernst. **Keith K Murai.** Human iPSC-derived Down syndrome astrocytes display genome-wide perturbations in gene expression, an altered adhesion profile, and increased cellular dynamics. Human Molecular Genetics. 29(5): 785-802, 2020.

Erin Goddard. Dorita H.F. Chang. Robert Francis Hess, Kathy T. Mullen. Color contrast adaptation: fMRI fails to predict behavioral adaptation. Neurolmage 201:116032, 2019.

Jude Mary Cénat, Oléa Balayulu-Makila, Daniel Dérivois, Nereah Felix, Joana N. Mukunzi, Jacqueline Bukaka, Jean Pierre Birangui, Cécile Rousseau. The mental health professional at the feet of the Ebola virus: Individual treatment and global mental challenges. British Journal of Psychiatry 215(4):577-578, 2019.

Peter W. Donhauser, Sylvain Baillet. Two Distinct Neural Timescales for Predictive Speech Processing. Neuron 105(2):385-393.e9, 2020.

Sandra Magalhaes, Maura Pugliatti, Trond Riise, Kjell Morten Myhr, Antonio Ciampi, Kjetil Bjørnevik, Christina M. **Wolfson.** Shedding light on the link between early life sun exposure and risk of multiple sclerosis: Results from the EnvIMS. International Journal of Epidemiology 48(4):1073-1082, 2019.

Seokjun Hong, Reinder Vos de Wael, Richard A.I. Bethlehem, Sara Larivière, Casey Paquola, Sofie Louise Valk, Michael Peter Milham, Adriana Di Martino. Daniel S. Margulies, Jonathan M. Smallwood. Boris C. Bernhardt. Atypical functional connectome hierarchy in autism. Nature Communications 10(1):1022. 2019.

Seyed-Mohammad Fereshtehnejad, Chun Yao, Amelie Pelletier, Jacques Y Montplaisir, Jean-François Gagnon, Ronald B Postuma. Evolution of prodromal Parkinson's disease and dementia with Lewy bodies: a prospective study. *Brain.* 142(7): 2051-2067, 2019.

Sylvia M. L. Cox, Maria Tippler, Natalia Jaworska, Kelly Smart, Natalie Castellanos-Ryan, France Durand, Dominique Allard, Chawki Benkelfat. Sophie Parent. Alain Dagher. Frank Vitaro, Michel Boivin, Robert O. Pihl. Svlvana Côté. Richard E. Tremblay, Jean R. Séguin, Marco Leyton. mGlu5 receptor availability in youth at risk for addictions: effects of vulnerability traits and cannabis use. Neuropsychopharmacology. 45:1817-1825, 2020, **◀** 

# Research associate honoured by Society for Neuroscience (SfN) and Canadian Association for Neuroscience (CAN)

- Cristian Zaelzer-Perez (PhD) is co-recipient of the 2019 Science Education Award (SfN) and 2020 CAN Neuroscience Outreach & Advocacy Award
- He founded the Convergence: Perceptions of Neuroscience Initiative to engage the public on the crossover between neuroscience and art.



Cristian Zaelzer-Perez, PhD



# **Cancer Research Program** (CRP)

## RESEARCH HIGHLIGHTS

## **High-fat diet fuels prostate cancer** progression by mimicking key cancer alteration






David Labbé, PhD

- New study suggests that dietary intervention to reduce fat consumption could improve prostate cancer outcome
- David Labbé (PhD) is study co-lead (Nature Communications)
- His team demonstrated that saturated fat intake induces a cellular reprogramming that drives prostate cancer progression and lethality

# **Estrogen induces liver metastasis** immune tolerance in females

- Reported in *Nature Communications* by Pnina Brodt (PhD) and team, this study may explain why female sex and liver metastases predict a poorer response to immunotherapy
- Study provides a rationale to explore the potential of anti-estrogens as treatment for hormone-independent cancers that metastasize to the liver.



Pnina Brodt. PhD (centre), and team



#### rimuhc.ca/CRP

## SELECTED PUBLICATIONS

Alexis Rompré-Brodeur, Surashri Shinde-Jadhav, Mina Ayoub, Ciriaco A. Piccirillo, Jan Seuntjens, Fadi Brimo, Jose Joao Mansure, Wassim **Kassouf.** PD-1/PD-L1 immune checkpoint inhibition with radiation in bladder cancer: In situ and abscopal effects. *Molecular* Cancer Therapeutics. 19(1): 211-220, 2020,

André Diamant, Veng Jean Heng, Avishek Chatterjee, Sergio Faria, Houda Bahig, Edith Filion, Robert Doucet, Farzin Khosrow-Khavar, Issam El Naga, Jan Seuntiens. Comparing local control and distant metastasis in NSCLC patients between CyberKnife and conventional SBRT. Radiotherapy and Oncology 144(): 201-208, 2020.

Matthew Seidler, Behzad Forghani. Caroline Reinhold. Almudena Pérez-Lara. Griselda Romero-Sanchez. Nikesh Muthukrishnan . Julian L Wichmann, Gabriel Melki, Eugene Yu , Reza Forghani. Dual-Energy CT Texture Analysis with Machine Learning for the Evaluation and Characterization of Cervical Lymphadenopathy. Comput Struct Biotechnology Journal. 17:1009-1015, 2019.

Michelle Le, Feras M Ghazawi, Elham Rahme. Akram Alakel. Elena Netchiporouk, Evgeny Savin, Andrei Zubarev, Steven J Glassman, Denis Sasseville, Gizelle Popradi, Ivan V. **Litvinov.** Identification of significant geographic clustering of polycythemia vera cases in Montreal, Canada. Cancer 125(22): 3953-3959, 2019.

Nisreen S. Ibrahim, Anthoula Lazaris, Miran Rada, Stephanie K. Petrillo, Laurent Huck, Sabah Hussain, Shaida Ouladan, Zu-Hua Gao. Alexander **Gregorieff**, Rachid Essalmani, Nabil G. Seidah, Peter Metrakos. Angiopoietin1 deficiency in hepatocytes affects the growth of colorectal cancer liver metastases (Crclm). Cancers 12(1), 2020.

Stephen Donald Gowing, Simon C. Chow, Jonathan J. Cools-Lartigue, Crystal B. Chen, Sara Najmeh, Marnie Goodwin-Wilson, Henry Y. Jiang, France Bourdeau, Annie Beauchamp, Isabelle Angers, Betty Giannias, Jonathan D. Spicer, Simon Rousseau. Salman T. Qureshi. Lorenzo Edwin Ferri, Gram-Negative Pneumonia Augments Non-Small Cell Lung Cancer Metastasis through Host Toll-like Receptor 4 Activation. Journal of Thoracic Oncology 14(12):2097-2108, 2019.

Stéphane Renaud, Joseph Seitlinger, Yaseen Al Lawati, Francesco Guerrera, Pierre Emmanuel Falcoz. Gilbert Massard. Lorenzo Edwin Ferri. Jonathan D. Spicer. Anatomical resections improve survival following lung metastasectomy of colorectal cancer harboring KRAS. Annals of Surgery 270(6):1170-1177, 2019.

Zeinab Sharifi. Bassam Samuel Abdulkarim. Brian Meehan, Janusz W. Rak, Paul Daniel, Julie Schmitt, Nidia Lauzon, Kolja Eppert, Heather M. Duncan, Kevin Petrecca, Marie Christine Guiot. Bertrand Jean-Claude, Siham Sabri, Mechanisms and antitumor activity of a binary EGFR/DNAtargeting strategy overcomes resistance of glioblastoma stem cells to temozolomide. *Clinical* Cancer Research 25(24):7594-7608, 2019,

# **Cardiovascular Health Across the Lifespan Program** (CHAL)

# rimuhc.ca/CHAL

#### RESEARCH HIGHLIGHTS

# Radiation therapy to treat broken hearts

 MUHC cardiologists and radiation oncologists can treat patients with severe arrhythmias using precise radiotherapy. targeting abnormal parts of the heart



• Dr. Martin Bernier leads study gathering data on this innovative technique

## **New targets for treatment** of valve disease

- Identification of new genes (FADS1/2) involved in aortic stenosis will lead to new treatments and provide options to
- Jamie Engert (PhD) and Dr. George Thanassoulis lead this study (JAMA Cardiology)

# Advancing heart imaging research with Canada's most sophisticated MRI

- New cardiac magnetic resonance imaging equipment allows us to develop methods that make cardiovascular diagnostic workups faster, safer and more accurate (see p. 30)
- Dr. Matthias Friedrich leads Cardiovascular Imaging Core at the MUHC.



Glen site delivery, Sept. 2019

#### SELECTED PUBLICATIONS

Alexandra B. Cooke, Kaberi Dasgupta, Bart Spronck, J. E. Sharman, Stella S. Daskalopoulou. Adults with Type 2 Diabetes Mellitus Exhibit a Greater Exercise-Induced Increase in Arterial Stiffness and Vessel Hemodynamics. Hypertension 75(6):1565-1573, 2020.

Amandeep Kaur, Sharon T. Mackin, Kenny Schlosser, Fui Lin Wong, Malik Elharram, Christian Delles. Duncan J. Stewart. Natalie Dayan, Tara Landry, Louise Pilote. Systematic review of microRNA biomarkers in acute coronary syndrome and stable coronary artery disease. Cardiovascular research 116(6) 1113-1124, 2020.

Brahim Redouane, Stephen J. Greene, Marat Fudim, Muthiah Vaduganathan, Andrew P. Ambrosy, Jie-Lena Sun, Adam D. DeVore, Steven E. McNulty, Robert J. Mentz, Adrian F. Hernandez, G.Michael Felker, Lauren B. Cooper, Barry A. Borlaug, Eric J. Velazguez, Kenneth B. Margulies, Ahbinav **Sharma.** Effects of Liraglutide on Worsening Renal Function Among Patients With Heart Failure With Reduced Ejection Fraction: Insights From the FIGHT Trial. *Circulation Heart* Failure 13(5):e006758, 2020.

Daniala L. Weir, Aude Motulsky, Michal Abrahamowicz, Todd Campbell Lee, Steven George Morgan, David Llewellyn Buckeridge, Robyn M. Tamblyn. Challenges at Care Transitions: Failure to Follow Medication Changes Made at Hospital Discharge. American Journal of Medicine 132(10):1216-1224.e5, 2019.

Emmanouil S. Brilakis, Kambis Mashayekhi, Etsuo Tsuchikane, [...] Stéphane Rinfret. Guiding Principles for Chronic Total Occlusion Percutaneous Coronary Intervention: A Global Expert Consensus. Circulation 140(5):420-433, 2019.

Fei Wang, Lee Harel-Sterling, Sarah Cohen, Aihua Liu, **James** M. Brophy, Gilles Paradis, Ariane J. Marelli. Heart failure risk predictions in adult patients with congenital heart disease: A systematic review. *Heart* 105(21): 1661-1669, 2019.

Karol M. Pencina, George Thanassoulis, John T. Wilkins, Vasan S. Ramachandran, Ann Marie Navar. Eric David Peterson. Michael J. Pencina, Allan David Sniderman. Trajectories of Non-HDL Cholesterol Across Midlife: Implications for Cardiovascular Prevention. Journal of the American College of Cardiology 74(1):70-79, 2019.

Mahyar Etminan, Mohit Sodhi, Saeed Ganjizadeh-Zavareh, Bruce C. Carleton, Abbas Kezouh, James M. Brophy. Oral Fluoroguinolones and Risk of Mitral and Aortic Regurgitation. *Journal of the* American College of Cardiology 74(11):1444-1450, 2019. **◀** 

# Child Health and Human **Development Program** (CHHD)

## RESEARCH HIGHLIGHTS

## **Toward better care for diabetic** children

• Dr. Meranda Nakhla and colleagues revealed shortfalls in diagnosis of type 1 diabetes in Quebec children, barriers in transition from pediatric to adult care, and mental health problems that follow young diabetic patients

# **Genomic technologies empower** cancer research

- Dr. Nada Jabado co-led a Nature study that used single-cell sequencing to reveal early origins of childhood brain cancer
- With RI-MUHC and international colleagues, she also identified a potential target for immunotherapy treatments





Drs. Meranda Nakhla and Nada Jabado

# Pilot study for gene therapy offers hope

• Dr. John Mitchell enrolled the first Canadian patient in a clinical trial using gene therapy to treat a rare metabolic disease, Glycogen storage disease type I.



MUHC patient Samuel Gauthier, Dr. John Mitchell and team



## SELECTED PUBLICATIONS

Julie Boucguemont, Ahna L.H. Pai, Vikas R. Dharnidharka, Diane Hébert, Nataliya Zelikovsky, Sandra G. Amaral, Susan Ĺ. Furth, **Bethany J. Foster.** Association between day of the week and medication adherence among adolescent and young adult kidney transplant recipients. American Journal of Transplantation 20(1):274-281, 2020.

Maria C. Vladoiu, Ibrahim El-Hamamy, Laura K. Donovan, Hamza Faroog, Borja L. Holgado, Yogi Sundaravadanam, Vijay Ramaswamy, Liam D. Hendrikse, Sachin Kumar, Stephen C. Mack, John J. Y. Lee. Vernon Fong, Kyle Juraschka, David Przelicki, Antony Michealraj, Patryk Skowron, Betty Luu, Hiromichi Suzuki, A. Sorana Morrissy, Florence M. G. Cavalli, Livia Garzia, Craig Daniels, Xiaochong Wu, Maleeha A. Qazi, Sheila K. Singh, Jennifer A. Chan. Marco A. Marra. David Malkin, Peter Dirks, Lawrence Heisler, Trevor Pugh, Karen Ng, Faiyaz Notta, Eric M. Thompson, Claudia L. Kleinman, Alexandra L. Joyner, Nada Jabado, Lincoln Stein, Michael D. Taylor. Childhood cerebellar tumours mirror conserved fetal transcriptional programs. *Nature* 572: 67–73, 2019.

Maryam Oskoui, Tamara M. Pringsheim, Yolanda F. Holler-Managan, Sonja B. Potrebic, Lori L. Billinghurst, David S. Gloss, Andrew D. Hershey, Nicole Licking, Michael K. Sowell, M. Cristina C. Victorio, Elaine M. Gersz, Emily Leininger, Heather Zanitsch, Marcy E. Yonker, Kenneth J. Mack. Practice guideline update summary: Acute treatment of migraine in children and adolescents: Report of the Guideline Development, Dissemination, and Implementation Subcommittee of the American Academy of Neurology and the American Headache Society. Neurology 93(11):487-499, 2019.

Meaghan Boileau, Margret Shirinian, Tenzin Gayden, Ashot S. Harutyunyan, Carol C.L. Chen, Leonie G. Mikael, Heather M. Duncan, Andrea L. Neumann, Patricia Arreba-Tutusaus, Nicolas de Jay, Michele P. Zeinieh, Katya Rossokhata, Yelu Zhang, Hamid Nikbakht, Carine Mouawad, Radwan Massoud, Felice Frey, Rihab R. Nasr, Jean El-Sabban, Claudia L. Kleinman. Rami A.R. Mahfouz. Mark D. Minden. Nada Jabado, Ali Abdul Hamid Bazarbachi, Kolja Eppert. Mutant H3 histones drive human pre-leukemic hematopoietic stem cell expansion and promote leukemic aggressiveness Nature Communications 10(1), 2019.

Meihang Li, Sihua Wang, Kuangfeng Xu, Yang Chen, Qi Fu, Yong Gu, Yun Shi, Mei Zhang, Min Sun, Heng Chen, Xiuqun Han, Yangxi Li, Zhoukai Tang, Lejing Cai, Zhiqiang Li, Yongyong Shi, Tao Yang, Constantin Polychronakos. High prevalence of a monogenic cause in han Chinese diagnosed with type 1 diabetes, partly driven by nonsyndromic recessive wfs1 mutations. *Diabetes* 69(1):121-126, 2020.

Noelle Cullinan, Anita Villani, Stéphanie Mourad, Gino Rene Somers, Lara Reichman, Kalene van Engelen, Derek Stephens, Rosanna A. Weksberg, William David Foulkes, David Malkin, Ronald M. Grant. Catherine Goudie. An eHealth decision-support tool to prioritize referral practices for genetic evaluation of patients with Wilms tumor. International Journal of Cancer 146(4): 1010-1017, 2020.

Pierre Vabres. Arthur Sorlin. Stanislav S. Kholmanskikh, Bénédicte Demeer, Judith St.-Onge, Yannis Duffourd, Paul Kuentz, Jean Benoît Courcet, Virginie Carmignac, Philippine Garret, Didier Bessis, Odile Boute, Anthony J. Bron, Guillaume Captier, Esther Carmi, Bernard L. Devauchelle, David Geneviève, Catherine Gondry-Jouet, Laurent Guibaud. Arnaud Lafon. Michèle Mathieu-Dramard, Julien Thévenon, William B. Dobyns, Geneviève Bernard, Satyamaanasa Polubothu, Francesca Faravelli, Veronica A. Kinsler, Christel Thauvin, Laurence Faivre, Margaret Elizabeth Ross. Jean-Baptiste Rivière. Postzygotic inactivating mutations of RHOA cause a mosaic neuroectodermal syndrome. Nature Genetics 51(10):1438-1441, 2019.

Yassemine Khawajkie, Nawel Mechtouf, Ngoc Minh Phuong Nguyen, Kurosh Rahimi, Magali Bréguet, Jocelyne Arseneau, Brigitte M. Ronnett, Lori Hoffner, Felicia Lazure, Marjolaine Arnaud, Fabrice Peers, Liane Tan, Basam Abu Rafea, Mónica Aguinaga, Neil Stuart Horowitz, Asangla Ao, Seang Lin Tan, Richard, Nicolas Brown. William M. Buckett, Urvashi Surti. Karine Hovanes, Trilochan Sahoo, Philippe G. Sauthier, Rima Slim. Comprehensive analysis of 204 sporadic hydatidiform moles: revisiting risk factors and their correlations with the molar genotypes. *Modern Pathology* 33(5):880-892, 2020.

# **Metabolic Disorders and Complications Program** (MeDiC)

## **RESEARCH HIGHLIGHTS**

# **New criteria for diagnosing** sarcopenia

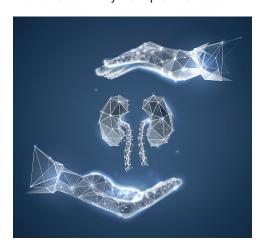
• Stéphanie Chevalier (RD, PhD) and doctoral student Anne-Julie Tessier. with Dr. Simon Wing, Elham Rahme (PhD) and Dr. José Morais, developed a tool that provides health professionals with a standard to diagnose sarcopenia and implement prevention strategies to delay its effects



Stéphanie Chevalier, RD, PhD, and Anne-Julie Tessier

# Mitigation of the risk of kidney transplant loss

• Dr. Ruth Sapir-Pichhadze and colleagues including Dr. Bethany Foster, Child Health and Human Development Program, demonstrated that donorrecipient matching for specific features of HLA genes would be a useful strategy to decrease kidney transplant failures





#### SELECTED PUBLICATIONS

Ahmad Haidar, Michael A. Tsoukas, Sarah Bernier-Twardy, Jean François Yale, Joanna Rutkowski, Anne Bossy, Evelyne Pvtka. Anas El-Fathi. Natalia Strauss, Laurent Legault. A novel dual-hormone insulin- and-pramlintide artificial pancreas for type 1 diabetes: A randomized controlled crossover trial. Diabetes Care 43(3):597-606, 2020.

Angel M. Ong, Kai Kang, Hope Alberta Weiler, Suzanne N. Morin. Fermented Milk Products and Bone Health in Postmenopausal Women: A Systematic Review of Randomized Controlled Trials. Prospective Cohorts, and Case-Control Studies. Advances in Nutrition 11(2):251-265, 2020.

Emily Machiela, Thomas Liontis, Dylan J. Dues, Paige D. Rudich, Annika Traa, Leslie Wyman, Corah Kaufman, Jason F. Cooper, Leira Lew, Saravanapriah Nadarajan, Megan M. Senchuk, Jeremy M. Van Raamsdonk. Disruption of mitochondrial dvnamics increases stress resistance through activation of multiple stress response Pathways. FASEB Journal 34(6):8475-8492, 2020.

Jill Pancer, **Nancy Wu,** Ibtisam Mahmoud, Kaberi Dasgupta. Pharmacological intervention for diabetes after pregnancy prevention in women with prior gestational diabetes: A scoping review. Diabetes Research and Clinical Practice 160:107998, 2020.

Jun Matsuda, Mirela Maier, Lamine Aoudjit, Cindy Baldwin, Tomoko Takano. ARHGEF7 (β-PIX) Is Required for the Maintenance of Podocyte Architecture and Glomerular Function. Journal of the American Society of Nephrology: *JASN* 31(5):996-1008, 2020.

Laurence Gagnon, Yubo Cao, Aaron Cho, Dana Sedki, Thomas L. Huber, Thomas P. Sakmar, **Stéphane A. Laporte.** Genetic code expansion and photocross-linking identify different β-arrestin binding modes to the angiotensin II type 1 receptor. Journal of Biological Chemistry 294(46): 17409-17420, 2019.

Loan Nguyen-Yamamoto, Kenichiro Tanaka, Rene St-Arnaud, David Goltzman. Vitamin D-regulated osteocytic sclerostin and BMP2 modulate uremic extraskeletal calcification. JCI Insight 4(13):e126467, 2019.

Marie Ève Robinson, Marc Simard, Isabelle Larocque, Jai Shah, Meranda M. Nakhla, **Elham Rahme.** Risk of psychiatric disorders and suicide attempts in emerging adults with diabetes. Diabetes Care 43(2):484-486, 2020, **◀** 

## Overcoming resistance in malignant brain tumours

• Bertrand Jean-Claude (PhD) and colleagues, including study lead Siham Sabri (PhD) of the Cancer Research Program, demonstrated the anti-tumour activity of a combi-molecule to overcome resistance of alioblastoma stem cells to DNA-damaging chemotherapy.



# Infectious Diseases and **Immunity in Global Health Program** (IDIGH)

## **RESEARCH HIGHLIGHTS**

## Montréal sans HépC

• Dr. Marina Klein co-led initiative to make Montreal the first city in North America to eliminate hepatitis C, partnered with CR-CHUM and Lady Davis Research Institute



Dr. Marina Klein

• Communityoriented approach involves frontline workers

# **Sepsis: Test before starting** treatment

- Drs. Matthew Cheng and Cédric Yansouni, with UBC and Harvard Medical School collaborators, confirmed the importance of obtaining blood cultures before giving antibiotics to septic patients
- Increases likelihood of identifying a pathogen and providing targeted treatment (Annals of Internal Medicine)





Drs. Matthew Cheng and Cédric Yansouni

# New family of enzymes identified in fungal infections

- Dr. Don Sheppard with Lynne Howell (PhD), University of Toronto, identified an enzyme critical for biofilm formation in the fungus Aspergillus fumigatus
- Co-first author (Nature Communications): postdoc François Le Mauff (PhD).



Dr. Don Sheppard's lab



## **SELECTED PUBLICATIONS**

Ákos Iliás. Kata Judit Szántó. Lóránt Gönczi, Zsuzsanna Kürti, Petra Anna Golovics, Klaudia Farkas, Eszter Schäfer, Zoltán Szepes, Balázs Szalay, Áron Vincze, Tamás Szamosi. Tamás Molnár. Péter László Lakatos. Outcomes of Patients With Inflammatory Bowel Diseases Switched From Maintenance Therapy With a Biosimilar to Remicade. Clinical Gastroenterology and Hepatology 17(12):2506-2513.e2, 2019.

Amine Benmassaoud, Roy Nitulescu, Thomas P.I. Pembroke, Alex S. Halme, Peter Maged Ghali, Marc Deschênes, Philip Wong, Marina Barbara Klein, Giada Sebastiani. Liver-related Events in Human Immunodeficiency Virus-infected Persons with Occult Cirrhosis. Clinical Infectious Diseases 69(8):1422-1430, 2019.

David R. Boulware. Matthew F. Pullen, Ananta S. Bangdiwala, Katelyn Pastick, Sarah Lofgren, Elizabeth C. Okafor, Caleb Skipper, Alanna A. Nascene, Melanie R. Nicol, Mahsa Abassi, Nicole W. Engen, Matthew P. Cheng, Derek LaBar, Sylvain A. Lother, Lauren J. MacKenzie, Glen Drobot, Nicole Marten, Ryan Zarychanski, Lauren E. Kelly, Ilan S. Schwartz, Emily G. McDonald, Radha Rajasingham, **Todd C. Lee,** Kathy H. Hullsiek. (2020). A Randomized Trial of Hydroxychloroquine as Postexposure Prophylaxis for Covid-19. The New England journal of medicine, 383: 517-525, 2020.

Natalie C. Bamford, François Le Mauff, Jaime Van Loon, Hanna Ostapska, Brendan D. Snarr. Yongzhen Zhang, Elena N. Kitova, John S. Klassen, Jeroen D. C. Codée, Donald C. Sheppard, P. Lynne Howell. (2020). Structural and biochemical characterization of the exopolysaccharide deacetylase Agd3 required for Aspergillus fumigatus biofilm formation. Nature Communications 11: 2450, 2020.

Shannon C. Duffy, Sreenidhi Srinivasan, Megan A. Schilling, Tod Stuber, Sarah N. Danchuk, Joy S. Michael, Manigandan Venkatesan, Nitish Bansal, Sushila Maan, Naresh Jindal, Deepika Chaudhary, Premanshu Dandapat, Robab Katani, Shubhada Chothe, Maroudam Veerasami. Suelee Robbe-Austerman, Nicholas Juleff, Vivek Kapur. Marcel A. Behr. Reconsidering Mycobacterium bovis as a proxy for zoonotic tuberculosis: a molecular epidemiological surveillance study. The Lancet Microbe 1(2):e66-e73, 2020.

Vinicius M. Fava, Yong Zhong **Xu,** Guillaume Lettre, Nguyen Van Thuc, Marianna Orlova, Vu Hong Thai, Shao Tao, Nathalie Croteau, Mohamed A. Eldeeb, Emma J. MacDougall, Geison Cambri, Ramanuj Lahiri, Linda Adams, Edward A. Fon, Jean-François Trempe, Aurélie Cobat, Alexandre Alcaïs, Laurent Abel, Erwin Schurr, Pleiotropic effects for Parkin and LRRK2 in leprosy type-1 reactions and Parkinson's disease. Proceedings of the National Academy of Sciences of the United States of America. 116(31): 15616-15624, 2019.

Vikram Mehraj, Rayoun Ramendra, Stéphane Isnard, Franck P. Dupuy, Rosalie Ponte, Jun Chen, Ido P. Kema, Mohammad Ali Jenabian, Cecilia T. Costiniuk, Bertrand Lebouché, Réjean Thomas, Pierre Côté, Roger P. LeBlanc, Jean Guy Baril, Madéleine Durand, Carl Chartrand-Lefebvre, Cécile L. Tremblay, Petronela Ancuta, Nicole Flore Bernard, Donald C. Sheppard, Jean Pierre G. Routy. Circulating  $(1\rightarrow 3)$ - $\beta$ -D-glucan is associated with immune activation during human immunodeficiency virus infection. Clinical Infectious Diseases 70(2):232-242, 2020.

Yujian H. Yang, Roman Istomine, Fernando Alvarez, Tho-Alfakar Al-Aubodah. Xianggun Shi, Tomoko Takano, Angela M. Thornton, Ethan M. Shevach, Ji Zhang, Ciriaco A. Piccirillo. Salt Sensing by Serum/ Glucocorticoid-Regulated Kinase 1 Promotes Th17-like Inflammatory Adaptation of Foxp3+ Regulatory T Cells. Cell Reports 30(5):1515-1529.e4. 2020. **◀** 

# **Injury Repair Recovery Program** (IRR)

## **RESEARCH HIGHLIGHTS**

# All eyes on the Clinical Innovation Platform!

- Ideally located at the Montreal General Hospital of the MUHC, the Clinical Innovation Platform (CLIP) opens its doors to health tech startups in fall 2020
- Collaborative workspaces, modern labs and training will help propel start-ups and commercialize their innovations
- Generating buzz in the medtech industry, the CLIP provides access to mentorship from industry experts, pre-clinical/ clinical trial services, rapid prototyping and more. (See p. 26)





The CLIP: Developing health technology products that meet patient needs

# **Better guidelines for patients** with gastrointestinal bleeding

- Dr. Alan Barkun, with Dr. Marc Bardou (Dijon-Bourgogne University Hospital, France), led a group of international experts to develop new guidelines published in Annals of Internal Medicine
- · Better management of patients with nonvariceal upper gastrointestinal bleeding could reduce pressures in the ER.



Dr. Alan Barkun



## rimuhc.ca/IRR

## **SELECTED PUBLICATIONS**

Laverdière, Adam H. Hart, Mathieu Boily, Mark L. Burman, Paul André Martineau. Evaluating the Accuracy of Tibial Tunnel Placement After Anatomic Single-Bundle Anterior Cruciate Ligament Reconstruction. American Journal of Sports Medicine 47(13):3187-3194, 2019.

Christopher Pedneault, Carl

Lawrence F. Lee, Borja de Lacy, Marcos Gómez Ruiz, Alexander Sender Liberman. Matthew R. Albert, John R.T. Monson, Antonio María Lacy, Seonhahn Kim, Sam B. Atallah. A multicenter matched comparison of transanal and robotic total mesorectal excision for mid and low-rectal adenocarcinoma. Annals of Surgery 270(6):1110-1116, 2019.

Alan N.G. Barkun, Majid Abdulrahman Almadi, Ernst Johan Kuipers, Loren A. Laine, Joseph Jao Yiu Sung, Frances Tse, Grigorios I. Leontiadis, Neena S. Abraham, Xavier Calvet, Francis K.L. Chan, James Demetrios Douketis. Robert Allan Enns, Ian Mark Gralnek, Vipul Jairath, Dennis M. Jensen, James Yun Wong Lau, Gregory Y.H. Lip, Romaric Loffroy, Fauze Maluf-Filho, Andrew Charles Meltzer, Nageshwar D. Reddy, John Robinson Saltzman, John Kenneth Marshall, Marc Bardou. Management of nonvariceal upper gastrointestinal bleeding: Guideline recommendations from the international consensus. group. Annals of Internal Medicine 171(11):805-822, 2019.

Franco M. Carli, Guillaume Bousquet-Dion, Rashami Awasthi. Noha Elsherbini. Sender Liberman, Marylise Boutros, Barry L. Stein, Patrick Charlebois, Gabriela A. Ghitulescu. Nancy A. Morin, R. Thomas Jagoe, Celena Scheede-Bergdahl, Enrico Maria Minnella. Julio F. Fiore Jr. Effect of Multimodal Prehabilitation vs Postoperative Rehabilitation on 30-Day Postoperative Complications for Frail Patients

Undergoing Resection of Colorectal Cancer: A Randomized Clinical Trial. JAMA Surgery 155(3):233-242, 2020.

Nicholas Mikolajewicz, Svetlana V. Komarova. Role of udp-sugar receptor P2Y14 in murine osteoblasts. International Journal of Molecular Sciences 21(8): 2747, 2020.

Julio F. Fiore Jr., Ghadeer Olleik, Charbel El-Kefraoui, Bernardo Verdolin, Araz Kouyoumdjian, Allison Alldrit, Ana G. Figueiredo, Sofía Valanci-Aroesty, Javier A. Marquez-GdeV, Matthew Schulz, Dan Moldoveanu, Philip Nguyen-Powanda, Gordon Best, Alexander Banks, Tara Landry, Nicolò Pecorelli, Gabriele Baldini, Liane S. Feldman. Preventing opioid prescription after major surgery: a scoping review of opioid-free analgesia. British Journal of Anaesthesia 123(5):627-636, 2019.

Zishuai Zhang, Mohammad Amin Sadeghi, Rhodri Jervis, Siyu Ye, Jeff T. Gostick, Jake Barralet, Geraldine Merle. Tailoring Carbon Nanotube Microsphere Architectures with Controlled Porosity. *Advanced Functional* Materials 29(42):1903983, 2019.

Marie Ève Robinson, Pamela Treio. Telma Palomo. Francis H. Glorieux, Frank Rauch. Osteogenesis Imperfecta: Skeletal Outcomes After Bisphosphonate Discontinuation at Final Height. Journal of Bone and Mineral Research 34(12):2198-2204, 2019,

# **Translational Research** in Respiratory Diseases **Program** (RESP)

## RESEARCH HIGHLIGHTS

## **Changing the way latent** tuberculosis is treated

- New study shows that a rifampin regimen is not only safer, shorter, and as effective as standard isoniazid treatment, but also cheaper
- Dr. Dick Menzies is last study author (Ann Intern Med.)

# Why some non-smokers get COPD

- Dysanapsis, a developmental mismatch between airway and lung size, was proved a yet stronger risk factor for chronic obstructive pulmonary disease (COPD) than smoking
- Dr. Benjamin Smith is first study author (JAMA)



VIDA Apollo Software images, courtesy of Eric A. Hoffman, PhD, University of Iowa

# **Understanding the hallmarks** of asthma

- Researchers demonstrated that intrapulmonary airway smooth muscle is hypercontractile in asthma and identified several proteins that could be targeted for treatment
- Anne-Marie Lauzon (PhD) is last study author (Eur Respir J.).



Dick Menzies, MD, Benjamin Smith, MD, and Anne-Marie Lauzon, PhD





#### rimuhc.ca/RESP

# **SELECTED PUBLICATIONS**

Benoit Allard. Alice Panariti. Erwan Pernet, Jeffrey Downey, Satoshi Ano, Marieme Dembele, Emily M. Nakada. Utako Fuiii. Toby K. McGovern, William S. Powell, Maziar Divangahi, James G. Martin. Tolerogenic signaling of alveolar macrophages induces lung adaptation to oxidative injury. Journal of Allergy and Clinical Immunology 144(4):945-961.e9. 2019.

Deborah Assayaq, Julie Morisset, Kerri A. Johannson, Athol Umfrey Wells, Simon L.F. Walsh. Patient gender bias on the diagnosis of idiopathic pulmonary fibrosis. Thorax 75(5):407-412, 2020.

Jonathon R. Campbell, Anete Trajman, Victoria J. Cook, James Cameron Johnston, Mênonli Adjobimey, Rovina Ruslami, Lisa Eisenbeis, Federica Fregonese, Chantal Valiquette, Andrea L. Benedetti, Dick Menzies. Adverse events in adults with latent tuberculosis infection receiving daily rifampicin or isoniazid: post-hoc safety analysis of two randomised controlled trials. The Lancet Infectious Diseases 20(3):318-329, 2020.

Nikolay Moroz, Karen Maes, Jean Philippe Leduc-Gaudet. Peter Goldberg, Basil J. Petrof, Dominique Mayaki, Theodoros Vassilakopoulos, Dilson E. Rassier, Ghislaine N. Gayan-Ramirez, Sabah N.A. Hussain. Oxidants Regulated Diaphragm Proteolysis during Mechanical Ventilation in Rats. Anesthesiology 131(3): 605-618, 2019.

Qiuji Ye, Shishir Chourey, Chintam Nagendra Reddy, Rui Wang, Chantal Cossette, Sylvie Gravel, Irina Slobodchikova, Dajana Vuckovic, Joshua Rokach, William **S. Powell.** Novel highly potent OXE receptor antagonists with prolonged plasma lifetimes that are converted to active metabolites in vivo in monkeys. British Journal of Pharmacology 177(2): 388-401, 2020.

Syed Abidi, Jay Achar, Mourtala Mohamed Assao-Neino, Didi Bang, Andrea L. Benedetti, Sarah Kathleen Brode. Jonathon R. Campbell, Esther Carrillo Casas, Francesca M. Conradie, Gunta Dravniece, Philipp A. Du Cros, Dennis Falzon, Ernesto Jaramillo, Christopher Kuaban, Zhiyi Lan, Christoph G. Lange, Peizhi Li, Mavluda Makhmudova, Aung Kya Jai Maug, **Dick** Menzies, Giovanni Battista Migliori, Ann C. Miller, Bakyt B. Myrzaliev, Norbert O. Ndjeka, Juergen Noeske, Nargiza N. Parpieva, Alberto Piubello, Valérie Schwebel, Welile Sikhondze, Rupak Singla, Mahamadou Bassirou Souleymane, Arnaud Trébucq, Armand van Deun, Kerri Viney, Karin Weyer, Betty Jingxuan Zhang, Faiz Ahmad Ahmad Khan. Standardised shorter regimens versus individualised longer regimens for rifampin- or multidrug-resistant. European Respiratory Journal 55(3):1901467, 2020.

Tania Janaudis-Ferreira, Sunita Mathur, Robin Donna Deliva, Nancy Howes, Catherine Patterson, Agnès Räkel, Stephanie So, Lisa M. Wickerson, Michel White, Yaron Avitzur, Olwyn Johnston, Norine Heywood, Sunita K.S. Singh, Sandra Holdsworth. Exercise for Solid Organ Transplant Candidates and Recipients: A Joint Position Statement of the Canadian Society of Transplantation and CAN-RESTORE. *Transplantation* 103(9):e220-e238, 2019.

Wissam Shalish, Lara J. Kanbar, Lajos B. Kovács, Sanjay Chawla. Martin Keszler. Smita Rao, Samantha Latremouille, Doina Precup, Karen A. Brown, Robert E. Kearney, Guilherme Mendes Sant'Anna. Assessment of Extubation Readiness Using Spontaneous Breathing Trials in Extremely Preterm Neonates JAMA Pediatrics 174(2):178-185. 2020. 📢

# What is our new generation of researchers achieving today?



Left to right: Kashif Khan, Karina Gasbarrino, PhD, and Nicolas Bent

# **Cooperathon Grand Prize winners invent a prototype that** could reduce the impact of heart disease worldwide

Capturing the 2019 Cooperathon grand prize of \$65,000 in start-up funding, an RI-MUHC-trained team beat 250 others with their PLAKK prototype, using artificial intelligence to help reduce heart attacks and strokes. Kashif Khan and Karina Gasbarrino trained at the doctoral level in the Cardiovascular Health Across the Lifespan Program at the RI-MUHC. Entrepreneur Nicolas Bent spent time in the Brain Repair and Integrated Neuroscience Program.



Nancy Wu

# First-prize presentation at Diabetes Canada Conference

Nancy Wu, a trainee in the Metabolic Disorders and Complications Program, won first prize for her oral presentation at the 2019 Diabetes Canada Professional Conference. Part of her work for an M.Sc. in epidemiology, the study proposes to identify the most important outcomes to measure in a program that aims to prevent diabetes development in women who have glucose intolerance during their pregnancy.



# Harnessing the potential of emerging technology applications

Audrey Kapelanski-Lamoureux, doctoral student in the Cancer Research Program, completed an Artificial Intelligence for Genomics program offered by the District 3 Innovation Centre at Concordia University. Taking second place for their project, her team developed a deep learning approach to improve the predictive value of a clinical meta-dataset.



# The **Desjardins Centre for** Advanced Training (DCAT)

offers structured career support to RI-MUHC trainees alongside their graduate or postdoctoral training.

2020 Highlight: Congratulations to the first cohort of RI-MUHC trainees to complete a novel training program in Clinical and Regulatory Affairs (CRA)! With a grant from the Burroughs Wellcome Fund, DCAT designed the CRA Experience to help doctoral students transition into career paths in this domain.



CRA Experience participants, left to right: Elie Akoury, Jason Hu, Oli Abate Fulas, Alexandra Cooke, Amanda McFarlan, Michelle Milliones, Neera Sriskandarajah and inset. Ali Mehdi (Nov. 2019)

We thank Desigrdins for generous support in enhancing career development opportunities for our trainees.

# **Precision screening tool for early diagnosis** of ovarian and endometrial cancers developed through innovative partnerships



Costas Karatzas, M.Sc., PhD, Business Development and Contracts Office, RI-MUHC

# Together, ovarian and endometrial cancers

represent the fourth leading cause of cancer-related deaths among Canadian women. Although more than 80% of these patients can be cured if their cancer is detected early, most women are only diagnosed after the cancer has spread throughout the body—at which point it is incurable. This devastating reality persists because available screening techniques lack the sensitivity and specificity to diagnose these cancers in the early stages of the disease. To combat the evasive nature of these cancers, Dr. Lucy Gilbert (Cancer Research Program) and her team have developed an innovative diagnostic tool that is redefining the way we detect ovarian and endometrial cancers.

A clinician-scientist and director of the Women's Health Research Unit at the McGill University Health Centre (MUHC), Dr. Gilbert spearheaded the development of a first-in-kind precision Pap test called DOvEEgene that is

capable of **D**etecting **O**varian and Endometrial Cancer Early using **gen**omics." To accomplish this remarkable feat, DOvEEgene evaluates a panel of specific genetic mutations that occur in the early stages of ovarian and endometrial cancers.

To transition DOvEEgene from the research laboratory into a clinical-grade diagnostic test, Dr. Gilbert worked in close collaboration with the RI-MUHC **Business Development Office** team directed by Costas Karatzas (PhD) and with Julie Quenneville. President and CEO of the MUHC Foundation, to establish scientific networks. commercial partnerships and secure financing. Through these interactions, Dr. Gilbert, in partnership with Optilab-MUHC and the launch of a \$2 million campaign by the MUHC Foundation, was recently awarded a prestigious \$6.24 million grant from Genome Canada's Genomic Applications Partnership Program (GAPP). This funding will enable the bench-to-bedside transition of DOvEEgene into gynecology clinics, bringing DOvEEgene one step closer to saving the lives of thousands of women worldwide. «



Dr. Lucy Gilbert developed the life-saving precision Pap test, D0vEEgene

# **Salary awards**

# FONDS DE RECHERCHE DU QUÉBEC-SANTÉ

#### **RESEARCH CHAIRS**

Nada Jabado Edward Ruthazer Donald Sheppard

#### **RESEARCH SCHOLARS**

Carolyn Baglole
Andrea Benedetti
Boris Bernhardt
Marie Brossard-Racine
Amrita Daftary
Bratislav Misic
Nitika Pant Pai
Simon Rousseau
Madeleine Sharp
Per Jesper Sjoström
Aparna Suvrathan
Christine Tardif
Jeremy Van Raamsdonk
Bettina Willie

#### CLINICAL RESEARCH SCHOLARS

**SCHOLARS** Deborah Assayag Moshe Ben-Shoshan Geneviève Bernard Amal Bessissow **Brett Burstein** Inés Colmegna Cecilia Costiniuk Stella Daskalopoulou Natalie Dayan Alexandra De Pokomandy Vidal Essebag Nicole Ezer Lorenzo Ferri Patricia Fontela Isabelle Gagnon Catherine Goudie Marta Kaminska Nadine Kronfli Lawrence Lee Todd Lee Ariane Marelli Paul Martineau Emily McDonald

Suzanne Morin

Dao Nguyen

Meranda Nakhla

Tuong-Vi Nguyen

Maryam Oskoui

Sushmita Pamidi

Jesse Papenburg Dan Poenaru Janet Rennick Ruth Sapir-Pichhadze Jason Shahin Abhinav Sharma Benjamin Smith Jonathan Spicer Myriam Srour George Thanassoulis Donald Vinh Julia von Oettingen Pia Wintermark Cédric Yansouni Michael Zappitelli George Zogopoulos

# RESEARCH SCHOLARS EMERITUS

Christopher Pack

# CANADIAN INSTITUTES OF HEALTH RESEARCH

# APPLIED PUBLIC HEALTH CHAIR

David Buckeridge

## GLAXOSMITHKLINE-PARTNERED CHAIR

Jean Bourbeau

#### **NEW INVESTIGATOR**

Jonathan Afilalo Geneviève Bernard

## NEW INVESTIGATOR: COMMUNITY-BASED PRIMARY HEALTH CARE

Patricia Li

# NEW INVESTIGATOR: INFECTION AND IMMUNITY

Martin Richer

# **CANADA RESEARCH CHAIRS**

#### Tier 1

Sylvain Baillet
Marcel Behr
Edward Fon
Marina Klein
Bartha Knoppers
Mark Lathrop
Leonard Levin
Heidi McBride
Marc McKee
William Muller

Madhukar Pai Guy Rouleau Michael Sullivan Silvia Vidal

#### Tier 2

Xiaoqian Chai Brian Chen Kolja Eppert Reza Farivar-Mohseni Ahmad Haidar Dennis Jensen Irah King Marc Martel Adrien Peyrache Stuart Trenholm Yang Zhou

#### **McGILL UNIVERSITY**

## **JAMES MCGILL PROFESSOR**

Michal Abrahamowicz Douglas Arnold Sasha Bernatsky Alan Evans William Foulkes Michael Kramer Nancy Mayo Peter McPherson Morag Park Louise Pilote Bernard Robaire Rima Rozen Jan Seuntjens Eric Shoubridge Wavne Sossin Stefano Stifani Robyn Tamblyn

#### **WILLIAM DAWSON SCHOLAR**

Jacek Majewski Maya Saleh Peter Siegel

Jacquetta Trasler

## **KILLAM SCHOLAR**

Gary Armstrong
Boris Bernhardt
Simon Ducharme
Richard Hoge
Jason Karamchandani
Benjamin Lo
Bratislav Misic
Adrien Peyrache
Madelaine Sharp

# **Awards and recognition**

#### **GENEVIÈVE BERNARD**

Prix d'excellence – Specialist of the Year award for Region 4, Royal College of Physicians and Surgeons of Canada

## **JEAN BOURBEAU**

Distinguished CHEST educator, American College of Chest **Physicians** 

**CHARLES BOURQUE ELHAM EMAMI ZU-HUA GAO LEONARD LEVIN ERROL MARLISS CÉCILE ROUSSEAU KEVIN SCHWARTZMAN** 

Fellows, Canadian Academy of Health Sciences

#### **CHARLES BOURQUE**

President, Canadian Neurological Association

#### FRANCESCO (FRANCO) CARLI

Chairman, American Prehabilitation Society

#### **NATALIE DAYAN**

New Investigator Award, Canadian Society of Internal Medicine

#### **GEORGE FANTUS**

Lifetime Achievement Award. Diabetes Canada

### **EMMETT FRANCOEUR**

Prix Letondal, Association of Pediatricians of Quebec

# **CATHERINE GOUDIE**

Junior Faculty Career Development Award: Childhood Cancer Survivor Study, St. Jude Children's Research Hospital, U.S.

#### WASSIM KASSOUF

Quebec's Distinguished Research Scholar Award, Canadian **Urological Association** 

## **DICK MENZIES**

Research prize, Fédération des médecins spécialistes du Québec

## **MARTIN OLIVIER**

Bernhard Cinader Award. Canadian Society for **Immunology** 

## **OPAL HEALTH INFORMATICS GROUP, MUHC**

Co-led by Tarek Hijal, John Kildea and the late Laurie Hendren

Grand Prix de l'année. Le Gala des Prix TI en Santé et Services Sociaux

#### **LOUISE PILOTE**

Member, federal Scientific Advisory Committee on Health Products for Women

#### **RONALD POSTUMA**

World's most cited and influential researchers list. Web of Science

#### **BERNARD ROBAIRE**

Jansen Distinguished Service Award, Society for the Study of Reproduction

#### **GIADA SEBASTIANI**

Guidelines panel, the European Aids Clinical Society

#### **MAIDA SEWITCH**

Fellow, Canadian Association of Gastroenterology

#### **ROBYN TAMBLYN**

Fellow, Royal Society of Canada

#### SPECIAL PRESENTATIONS

#### SUSAN BARTLETT

Keynote speaker, PROMIS Health Organization Scientific Meeting, U.S.

#### SASHA BERNATSKY

Plenary oral and Spotlight presentations, American College of Rheumatology Annual Scientific Meeting

#### NADINE KRONFLI

Keynote speaker, Canadian Liver Meeting

## **NITIKA PANT PAI**

Innovation Panel and presentation. Forum on Microbial Threats, U.S. National Academy of Science



# The MUHC Data Warehouse is live!

## Launched September 2019,

the McGill University Health Centre (MUHC) Data Warehouse centralizes healthcare data from many clinical and administrative systems.

Reinforcing the strictest data security requirements, this valu-

able resource improves the ability of MUHC staff and researchers at the Research Institute of the MUHC (RI-MUHC) to analyze complex health care—related data, increasing opportunities for new discoveries in research and innovative approaches in health-care delivery.

"The MUHC Data Warehouse will advance patient care and protect privacy by accelerating data-driven research and ensuring data security," explains **Dr. David Buckeridge,** who conducts research at the RI-MUHC's Centre for Outcomes Research and Evaluation. He is medical director of the MUHC Anonymized Data Warehouse, an important segment of the project that provides data without patient identifiers.

The MUHC Data Warehouse project was made possible by an infrastructure grant from the Canada Foundation for Innovation and carried out through exceptional collaborative efforts by teams at the RI-MUHC and MUHC.



Roads to innovation: Centralized healthcare data

# **Introducing the Clinical Innovation Platform**

#### The RI-MUHC will soon

celebrate the launch of a bold new concept. Designed to foster health tech startups, the Clinical Innovation Platform (CLIP) is a state-of-the art facility within the Montreal General Hospital of the MUHC.

"Our responsibility is to ensure that the practice of medicine tomorrow will be better than the practice of medicine today," says **Dr. Gerald Fried,** RI-MUHC researcher and medical director of the CLIP. "By identifying unmet clinical needs in the hospital, we can work with engineers and business experts to develop novel health technology products to meet these needs."

As an interface for clinicians, engineers and entrepreneurs,

he explains, "the CLIP is a hub where ideas can be developed, prototypes created and tested, so these solutions can be brought to the marketplace and benefit the largest possible population."

The CLIP is managed by the Injury Repair Recovery Program at the RI-MUHC; Dr. Jake Barralet serves as administrative director.









The CLIP: Developing health technology products that meet patient needs

# **Oversight**

#### **BOARD OF DIRECTORS**

Peter Kruyt CHAIR

Louise Proulx INTERIM VICE-CHAIR until Dec. 2019

Pierre Lortie TREASURER

Cinzia Raponi SECRETARY

Graham Bagnall Mary-Anne Carignan Martha Crago David Eidelman

Bruce Mazer Raymond Royer

Pierre Gfeller

Gloria Tannenbaum

#### **CENTRE DIRECTORS**

Jean Bourbeau CENTRE FOR INNOVATIVE MEDICINE

Kaberi Dasgupta CENTRE FOR OUTCOMES RESEARCH AND EVALUATION

Don van Meyel CENTRE FOR TRANSLATIONAL BIOLOGY

## **AUDIT/INVESTMENT COMMITTEE**

Pierre Lortie CHAIR

Cinzia Raponi SECRETARY

Graham Bagnall Mary-Anne Carignan

Peter Kruyt Jaime Pimstone Dawn Singerman Bruce Mazer

# **MANAGEMENT COMMITTEE**

Bruce Mazer CHAIR

Jenny Koulis SECRETARY Shari Baum Jean Bourbeau Miguel Burnier

Kaberi Dasgupta David Eidelman Reza Farivar-Mohseni

Liane Feldman Gerald Fried Indra Gupta

Costas Karatzas Ariane Marelli

James Martin

Cinzia Raponi

Marc Rodger Michael Shevell

Don van Meyel

Simon Wing

#### **RESEARCH PROGRAM** COUNCIL

Simon Wing CHAIR

until Aug. 2019

Ariane Marelli

CHAIR

since Sep. 2019

**Basil Petrof** VICE-CHAIR

Jenny Koulis SECRÉTARY

Jean Bourbeau Miguel Burnier

Daniel Dufort

Kaberi Dasgupta

Reza Farivar-Mohseni

Liane Feldman Gerald Fried

Indra Gupta

Ed Harvey

Kashif Khan\*

Costas Karatzas

Virginia Lee

James Martin

Bruce Mazer

Peter Metrakos

Keith Murai

Kim Phan\*

Constantin Polychronakos José Luis Ramirez-GarciaLuna\*

Cinzia Raponi Marc Rodger

**Erwin Schurr** 

Michael Shevell Don van Meyel

#### GUESTS:

ASSOCIATE PROGRAM LEADERS **DESJARDINS CENTRE FOR ADVANCED** TRAINING REPRESENTATIVE RESEARCH PROGRAM MANAGERS

\*Trainee Council representatives

## SCIENTIFIC ADVISORY **COMMITTEE (2019)**

Jim Woodgett

CHAIR DIRECTOR OF RESEARCH, LUNENFELD-TANENBAUM RESEARCH INSTITUTE

Karen Antman

PROVOST, BOSTON UNIVERSITY MEDICAL CAMPUS AND DEAN. SCHOOL OF MEDICINE

Michael Brudno

DIRECTOR, CENTRE FOR COMPUTATIONAL MEDICINE, SICKKIDS RESEARCH INSTITUTE

Elliot Chaikof

ARMAND-FRAPPIFR

SURGEON-IN-CHIEF, BETH ISRAEL DEACONESS MEDICAL CENTER, AND PROFESSOR, HARVARD MEDICAL SCHOOL

Albert Descoteaux DIRECTOR, PHD PROGRAM IN VIROLOGY-IMMUNOLOGY OF INRS-INSTITUTE

Elizabeth Eisenhauer CLINICIAN SCIENTIST, KINGSTON GENERAL HOSPITAL RESEARCH INSTITUTE

Susan Marlin PRESIDENT AND CEO, CLINICAL TRIALS ONTARIO

Freda Miller

SENIOR SCIENTIST, NEUROSCIENCES & MENTAL HEALTH, SICKKIDS RESEARCH INSTITUTE

Paula Rochon

VICE-PRESIDENT, RESEARCH, AND SENIOR SCIENTIST, WOMEN'S COLLEGE HOSPITAL







# We are proud

of our researchers' success in funding competitions and grateful to the wide range of organizations, including many not named here, whose support totalled \$206 million this year.

	2019-2020 \$
Canadian Institutes of Health Research	50,129,587
Foundations of the McGill University Healt Centre (MUHC)*	n 28,600,000
Fonds de recherche du Québec—Santé	13,136,267
National Institutes of Health	6,113,753
Canada Research Chairs	5,815,000
Canada Foundation for Innovation— Research Hospital Fund	5,522,311
Natural Sciences and Engineering Research Council of Canada	5,015,349
Research Support Fund (Government of Canada)	4,984,870
Génome Québec and Genome Canada	4,473,234
Ministère de l'Économie et de l'Innovation	1 4,471,644
CQDM	2,419,068
Brain Canada	2,411,580
U.S. Department of Defense	2,285,793
International Progressive MS Alliance	2,221,603
Amyotrophic Lateral Sclerosis Society of Canada	1,538,923



Biogen Inc.	1,478,372
Merck & Company, Inc.	1,405,643
Canadian Cancer Society (CCS) and CCS Research Institute	1,114,522
European Commission	1,095,747
Terry Fox Research Institute	1,083,560
Cancer Research UK	976,844
Public Health Agency of Canada	976,513
Bill & Melinda Gates Foundation	859,515
Michael J. Fox Foundation for Parkinson's Research	824,811
MITACS	747,001
Ministère de l'Éducation et de l'Enseignement supérieur	633,327
Gouvernement du Québec— Other departments	617,000
International Development Research Centre	606,023
Weston Brain Institute	601,914
Fonds de recherche du Québec— Nature et technologies	504,899
Multiple Sclerosis Society of Canada	484,545
Heart & Stroke	481,003

F. Hoffmann–La Roche Ltd.	462,981
Cystic Fibrosis Canada	453,656
Fonds de recherche du Québec— Société et culture	424,417
Sanofi Genzyme	410,606
MEDTEQ	410,413
Foundation for Innovative New Diagnostics	391,830
Costello Bequest Foundation	341,181
Structural Genomics Consortium	312,500
Other Industries	24,603,288
Other granting agencies	23,368,177
Other revenues	1,291,771

## \* The foundations of the MUHC include:

Montreal General Hospital Foundation; McGill University Health Centre Foundation; Montreal Children's Hospital Foundation; Cedars Cancer Foundation; and The Auxiliary of the Montreal General Hospital. Their valuable contributions to research are highlighted on pages 30-32.



# **Together we have the means**

# to leverage discoveries that improve the health of patients across their lifespan



Dr. Marcel Behr, co-director of MI4 and senior scientist at the RI-MUHC

# **McGill University Health Centre Foundation** (MUHCF)

Support for the RI-MUHC in 2019-2020: \$16.8 million

The McGill Interdisciplinary Initiative in Infection and Immunity (MI4) has received more than \$4.6 million from the MUHC Foundation for its COVID-19 Emergency Fund. This funding is driving dozens of ambitious research projects with principal investigators and researchers from the RI-MUHC, aiming to stop the spread of COVID-19 and to treat those hardest hit.

In addition to supporting the hospital's most urgent needs, the MUHC Foundation provided more than \$1 million to support

> recruitment and retention of top research talent at the RI-MUHC.

The Courtois Foundation made a historic \$18 million donation to the MUHC Foundation's \$50 million Fix Broken Hearts Campaign, which will transform cardiovascular care at the MUHC through cutting-edge research and innovation. This extraordinary gift will allow researchers and clinicians to jointly pioneer tomorrow's precision medicine in cardiovascular diseases.

muhcfoundation.com



Researchers transforming cardiovascular care: Drs. Ariane Marelli, Nadia Giannetti and Renzo Cecere

## A boon to patients and heart research!

The MUHC Foundation funded the purchase of a flagship Cardiac Magnetic Resonance (MR) machine, the 3T GE SIGNA™ Premier from GE Medical Systems, in September 2019.

The machine, which performs cutting-edge scans of the heart and vascular system, will provide the MUHC with unprecedented expertise in heart research, while considerably enhancing patient experience. ◀



Delivery of cutting-edge cardiac MRI machine to Glen site

# The Montreal General Hospital Foundation (MGHF)





Reza Farivar-Mohseni, PhD, supervises tests for the Code Life Ventilator Challenge (top); Allergy and immunology team at the 2019 Research Awards Gala

The MGHF is honoured to have contributed \$7.7 million to research projects during the last year. Our changing world makes innovation more vital than ever as we strive to overcome new challenges. That is why the MGHF is proud to support the RI-MUHC's new Clinical Innovation Platform (see p. 26).

In the early days of the COVID-19 crisis, the MGHF spurred innovation by launching the Code Life Ventilator Challenge in collaboration with the RI-MUHC. In just two weeks more than 2,600 individuals from 94 countries joined the sprint to design a simple, low-cost, easy-to-manufacture and easy-to-maintain ventilator, which could be deployed anywhere needed to save lives.

Thanks to our generous donors and sponsors for their vital support.  $\blacktriangleleft$ 

codelife.ca

# The Auxiliary of the Montreal General Hospital



Working closely with the Montreal General Hospital (MGH) Foundation, MGH Auxiliary volunteers raise funds

for the care and comfort of patients

and for medical research and medical equipment at the MGH site of the MUHC.

The Hospitality Corner at the MGH traditionally contributes tip money to the RI-MUHC. The **\$75,000** donation of "Tips for Research" in 2019 will help purchase

a cutting-edge microscope for the new Clinical Innovation Platform at the RI-MUHC (p. 26). €

mghauxiliary.ca



Tips for Research donation, November 2019



Montreal Children's Hospital hematology-oncology team with Julie Jaskolski, Welcome and Family Services Adviser, Leucan, in 2018

# The Montreal Children's **Hospital Foundation**

Support for the RI-MUHC in 2019-2020: \$3,927,647

The clinical studies of the RI-MUHC Child Health and Human Development (CHHD) Program are crucial to the development of treatments for pediatric diseases. Cancer is one of these pernicious diseases.

With the essential support of

Leucan, the CHHD Program and Division of Oncology at the Children's work collaboratively with provincial and national partners on clinical trials that provide hope for a better future to children and teenagers stricken with cancer. Thank you, Leucan! ◀ fondationduchildren.com/en

# **Cedars Cancer** Foundation

Thirty riders set out on the third annual Cedars Ride for Hope and Gratitude in the Eastern Townships, raising over \$125,000 in support of the Cedars-Laneuville Cell Therapy and Immunotherapy Initiative for blood cancers led by Dr. Pierre Laneuville. Funds raised allow doctors, researchers and patients to benefit from this promising area of research in the fight against cancer.



"Hope and gratitude are the words

I live by every day," explained **Rob Callard**, cancer survivor and the driving force behind this epic ride. "They are a constant reminder of the hope that we conquer this complicated disease, and the gratitude for life and for the wonderful people I have met who surround me in my life." cedars.ca

> **Research Institute** of the McGill University Health Centre (RI-MUHC)

Marketing and Communications 2155 Guy St., 5th floor Montreal, Quebec, Canada H3H 2R9

rimuhc.ca

© Copyright 2020. All rights reserved